



### This MotoCAP safety rating applies to:

Brand: Harley Davidson

Model: Auroral 3-in-1

Type: Jacket - Leather

Date purchased: 16 November 2019

Sizes tested: L and XL Gender: M
Style: Cruiser
Test code: J19L34

### **Test Results Summary:**

	Rating	Score
MotoCAP Protection Rating	**	32.1
Abrasion	6/10	4.32
Burst	10/10	1052
Impact	1/10	0.0
MotoCAP Comfort Rating	*	0.207
Moisture Vapour Resistance		80.4
Thermal Resistance		0.277
Water resistance	N/A	N/A

Pockets are provided at the elbows and shoulders for aftermarket impact protectors. There is no pocket provided for an aftermarket back protector. There are vents in the sides and back to allow airflow movement through the garment. The thermal comfort rating is based on tests of the breathability of the garment when all vents are closed. The thermal comfort of this product may be better when the vents can be opened.

### **Jacket and Pants - Crash Impact Risk Zones**

This diagram is a pictorial representation of the crash impact risk Zones.




High risk of abrasion

High risk of impact

Zone 1

Zone 2

High risk of abrasion



Zone 3

Medium risk of abrasion

Zone 4

Low risk of abrasion



#### **Abrasion Resistance**

The garment was tested for abrasion resistance in accordance with MotoCAP test protocols. The table below shows the test results for time to abrade through all layers of the materials. Calculated for each sample by Zone, type and area coverage of each material as a proportion of that Zone.

### **Details of materials used in garment:**

Material A: Leather shell, foam layer and fabric inner liner

Material B: Leather shell with mesh inner liner

Zone	Coverage	Abrasion t	Average					
(%)	1	2	3	4	5	6	(seconds)	
Zone 1 and 2	areas (High abra	asion risk)						
Material A	80%	6.49	7.60	4.98	3.46			5.63 <b>G</b>
Material B	20%	2.24	4.20	3.29	3.46	2.66	3.92	3.29 A
Zone 3 area (	Medium abrasio	n risk)						
Material B	100%	2.24	4.20	3.29	3.46	2.66	3.92	3.29 <b>G</b>
Zone 4 area (	Low abrasion ris	sk)						
Material B	100%	2.24	4.20	3.29	3.46	2.66	3.92	3.29 <b>G</b>

Abrasion times are capped at a maximum of 10.00s.

The diagram below is a visual indication of the likely abrasion performance of the materials in each zone calculated from the data in the table above. The colour coding is based on the worst performing material in each zone.



		Good	Acceptable	Marginal	Poor
<b>Determining Criteria</b>					
High abrasion risk	Zone 1/2:	> 5.6	3.0 - 5.6	1.3 - 2.9	< 1.3
Medium abrasion risk	Zone 3:	> 2.5	1.8 - 2.5	0.8 - 1.7	< 0.8
Low abrasion risk	Zone 4:	>1.5	1.0 - 1.5	0.4 - 0.9	< 0.4



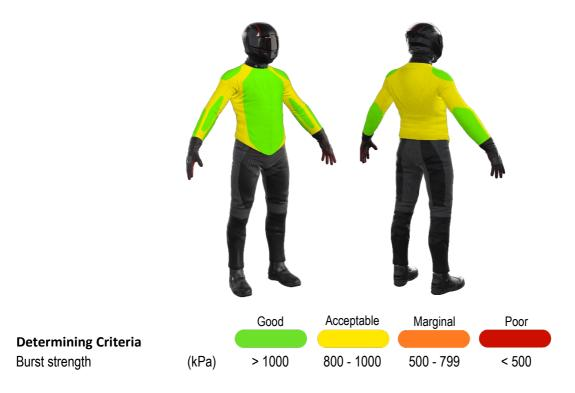
### **Burst Strength**

The garment's burst strength was tested in accordance with MotoCAP test protocols. The table below shows the burst pressure in kilopascals (kPA) for each sample tested by Zone and the average result for each zone.

## Burst pressure (kPA)

Area	1	2	3	4	5	Average
Zones 1 & 2	1241	1080	1036	1700	487	1109 G
Zone EZ	1046	1233	1174	711	590	951 A
Zones 3 & 4	1347	1344	825	742	1450	1142 <b>G</b>

The diagram below illustrates the burst strength results in terms of the likely performance of the garment in an impact and is a pictorial representation of the data from the table above.





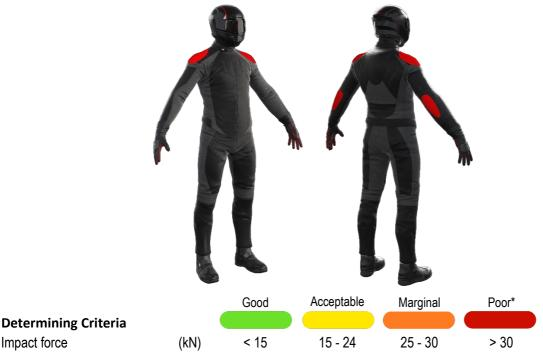
### **Impact Protection**

Impact Protector 3

This garment was not tested for impact protection as impact protectors were not provided with the garment. The table below shows the test results for each strike on each impact protector in kilonewtons (kN) and their area of coverage as a proportion (%) of the Zone.

Impact protector type Average force (kN)		Elbow	P		Shoulder	Р
Maximum force (kN)		Ī	Р			Р
Coverage of zone 1 area		0%		0%		
Coverage of zone after displacement		0%				
Individual test results						
Impact force (kN)	Elbow	No impact protector present		Shoulder	No impact protector present	
Strike location	Α	В	C	Α	В	C
Impact Protector 1						
Impact Protector 2						

The diagram below is a visual indication of the likely performance of each impact protector calculated from the data in the table above. The colour coding is based on the worst performing score for average or maximium force for each impact zone.



<sup>\*</sup> Poor may also indicate that no impact protector, or impact protector pocket is present in the garment Areas shaded black are not considered in the impact protection ratings.



#### Thermal comfort

The garment was tested for thermal comfort following the MotoCAP test protocols. The table below shows the moisture vapour resistance and the thermal resistance values obtained.

	1	2	Average
Moisture Vapour Resistance - Ret	76.8	84.1	80.4
(kPam²/W)			
	1	2	Average
Thermal Resistance - R <sub>ct</sub>	0.289	0.265	0.277
(Km²/W)			

# Water spray and rain resistance

This garment has not been advertised as water resistant so has not been tested for water spray and rain resistance.